

95 Cantiague Rock Road, Westbury NY 11590 ph:516.931.9090 fax:516.931.1254 info@crystorama.com www.crystorama.com

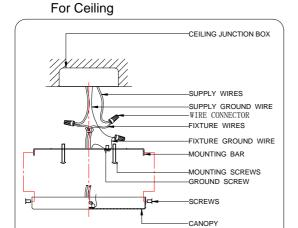
MODEL#:9220-EB ASSEMBLY AND DRESSING INSTRUCTIONS

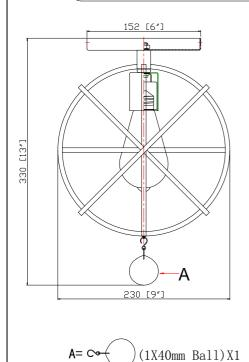


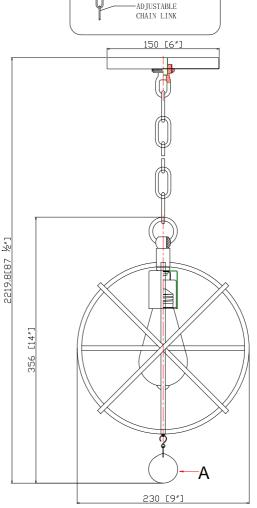
All electrical components must be installed by a licensed electrician in accordance with the National Electric Code and the appropriate local electrical codes.











For Hanging

CEILING JUNCTION BOX

-SUPPLY WIRES
-SUPPLY GROUND WIRE
-FLXTURE WIRES
-KNOT
-FLXTURE GROUND WIRE
-MOUNTING BAR

GROUND SCREW
-MACHINE SCREWS

THREADED PIPE

-SCREW COLLAR -COLLAR RING

HEX NUTS

-CANOPY